


# Factsheet on Women Nepal, Province 5 -Lumbini



12 Districts
26 House of Representative Constituencies
52 Provincial Constituencies
109 Local bodies
983 Wards

Source: Ministry of Federal Affairs and General Administration, Election Commission of Nepa



Fema	le ł	nead	ed-	house	hold	s <sup>1</sup>

Gulmi	27,621	43%
Palpa	24,097	40,6%
Nawalparasi-West	18,648	29%
Rupandehi	40,906	25%
Kapilbastu	15,035	16.5%
Arghakhanchi	19,913	42.5%
Pyuthan	22,522	47.2%
Rolpa	14,473	33.1%
Rukum-East	5,325	25%
Dang	32,960	28.3%
Banke	21,133	22.3%
Bardiya	20,746	24.9%
Total/Average	263,377	31%

<sup>\*</sup> Data of Nawalparasi East and West Included

	% of female population	% of female population aged	
	with	5 and above	
	disability <sup>2</sup>	illiterate <sup>3</sup>	
Gulmi	2.2%	32.2%	
Palpa	2%	27.9%	
Nawalparasi- West	1.4%	35.1%	
Rupandehi	1%	36.7%	
Kapilbastu	1.1%	51%	
Arghakhanchi	2.1%	32%	
Pyuthan	2.2%	39.2%	
Rolpa	3%	46.3%	
Rukum-East	2.55%	43.31%	
Dang	2.1%	35.1%	
Banke	1.3%	42.2%	
Bardiya	1.7%	40%	
Average	1.9%	38.4%	

<sup>\*\*</sup> Data of Rukum Fast and West Included



#### POLITICAL PARTICIPATION

At least

1.966

women elected as

ward members.

among whom

983 Dalit women, out of 4.915 ward members<sup>4</sup>

1 woman mayor elected



## MIGRATION 6



14.8%

of women aged 15-49 migrated in the past 10 years

# BANK ACCOUNT 7

82% within Nepal
12.6% to India
12.7% to Middle East
2.2% to others



38.7%

of women aged 15-49 use a bank account

#### **EDUCATION**<sup>8</sup>



31% of women aged 15-49 have no education

**6%** of women aged 15-49 completed primary education

9.3% of women aged 15-49 completed secondary education

12.9% of women aged 15-49 have more than secondary education



## ACCESS TO TECHNOLOGY 9



69.7% of women aged 15-49 own a phone



20.1% of women aged 15-49 have ever used internet



Nepal has set a national target of

98%

of women aged 15-24 years using internet by  $2030^{10}$ 

## ACCESS TO MEDIA 11

40.6%

of women aged 15-49 access no media in a week



47.3%

of women aged 15-49 watch television once a week



5.8%

of women aged 15-49 read a newspaper once a week



26%

of women aged 15-49 listen to the radio once a week

#### OWNERSHIP OF HOUSE AND LAND 12



93.7%

of women aged 15-49 do not own a house

90%

of women aged 15-49 do not own a land

5.6% of women 15-49 own a house alone0.3% of women 15-49 own a house jointly

9.4% of women 15-49 own land alone0.4% of women 15-49 own land jointly

## DECISION MAKING IN PRIVATE SPHERE 13

51.3%

of women aged 15-49 decide on their own health care alone or jointly

47.2%

of women aged 15-49 decide on major household purchases alone or jointly

76.4%

of women aged 15-49 decide on the use of inherited asset alone or jointly

55.4%

of women aged 15-49 decide on the education of their children alone or jointly

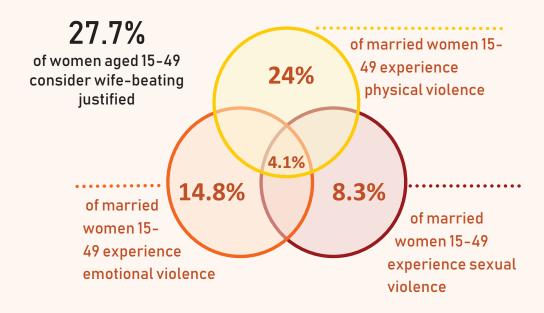
#### SPOUSAL SEPARATION 14



34.2%

of married women have their husband living away

## SPOUSAL VIOLENCE 15



## VIOLENCE AGAINST WOMEN 16



22.6%

49 have experienced physical violence



7.7%

of women aged 15- of women aged 15-49 have experienced sexual violence



70.4%

of women aged 15-49 who have ever experienced violence have never sought help nor told anyone



Nepal has set a national target of

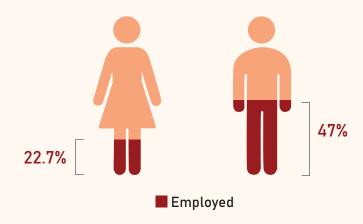
6.5%

of women aged 15-49 experiencing physical/sexual violence by

2030<sup>17</sup>



## EMPLOYMENT TO POPULATION RATIO 18

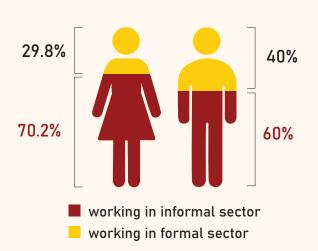


## WOMEN EMPLOYMENT BY OCCUPATION 19

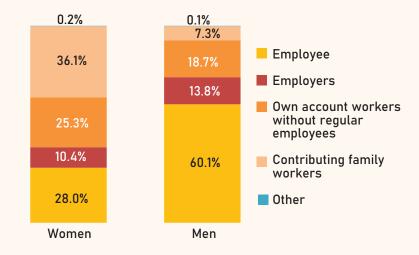



Managers	0
Professionals	41,000
Technicians and associate	14,000
Clerical support	15,000
Service and sales	103,000
Skilles agriculture, forestry and fishery	136,000
Crafts and related trades	44,000
Plant and machine operators	1,000
Elementary occupations	90,000
Others	0
Total	443,000

## EMPLOYMENT BY SECTOR 20




# STATUS IN EMPLOYMENT 21





## MONTHLY EARNINGS 22



## MARRIED WOMEN AGED 15-49 CASH EARNINGS COMPARED WITH HUSBAND'S CASH EARNINGS 23

75.2% Less than husband

13.4% About the same



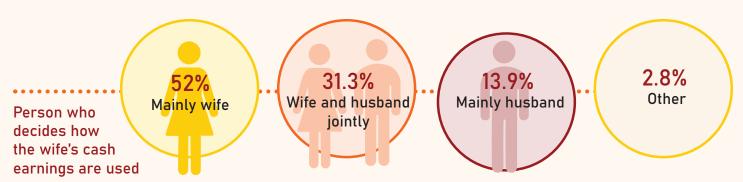
5.4% More than husband

Husband has no earnings

5.3%

1.0% Don't know

## DECISION ON USE OF 15-49 MARRIED WOMEN'S CASH EARNINGS 24



Central Bureau of Statistics, 2012, Nepal Population and Housing Census 2011, : map at page 39, 'page 113-114, Source: <sup>2</sup>page 215-216, <sup>3</sup>page 228-229.

Ministry of Health and Population, 2017, Nepal Demographic Health Survey 2016, <sup>6</sup> pages 30-31, <sup>7</sup> page 322, <sup>8</sup> page 52, <sup>9</sup>page 322 & 60, <sup>11</sup>page 56, <sup>12</sup>page 315, <sup>19</sup>page 325, <sup>14</sup>page 51, <sup>15</sup>pages 327&355, <sup>16</sup>pages 348, 349, 351 & 362, <sup>22</sup>page 312-Table 15.2.1, <sup>24</sup>page 312 Table-15.2.1.

National Planning Commission, 2017, Sustainable Development Goals: Status and Road Map 2016–2030, <sup>5</sup>page 54, <sup>10</sup>page 55 and <sup>17</sup>page 53.

Report on the Nepal Force Survey 2017/2018: 18 page 13-Table 3.3, 19 page 90-Table 3.2, 20 page 98-Table 3.9, 21 page

94-Table 3.5, <sup>22</sup>page 117-Table 3.32.





