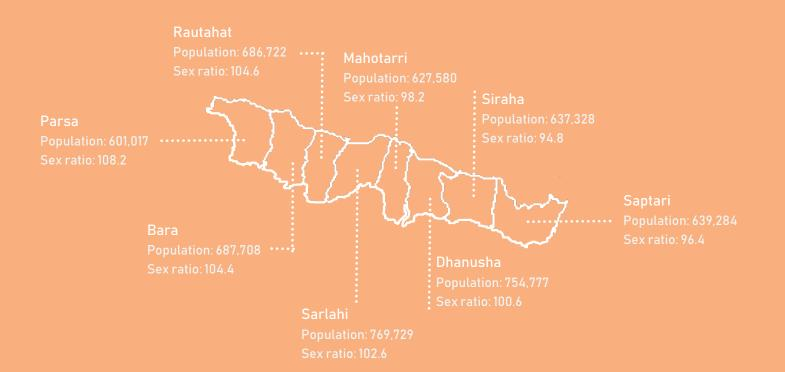


Factsheet on Women Nepal, Province 2



8 Districts
32 House of Representative Constituencies
64 Provincial Constituencies
136 Local bodies
1,271 Wards

ource: Ministry of Federal Affairs and General Administration, Election Commission of Nepal



Female headed-households 1

Saptari	18,560	15%
Siraha	24,497	20.8%
Dhanusa	27,346	19.8%
Mahotarri	21,615	19.4%
Sarlahi	14,737	11.1%
Rautahat	6,098	5.7%
Bara	8,256	7.6%
Parsa	5,406	5.7%
Total/Average	126,515	13%

	% of female population with	
	disability ²	
Saptari	1.1%	
Siraha	1.2%	
Dhanusa	1%	
Mahotarri	1.4%	
Sarlahi	1.1%	
Rautahat	1.1%	
Bara	1.5%	
Parsa	0.9%	
Average	1.2%	

% of female		
population aged		
5 and above		
illiterate ³		
54.2%		
57.8%		
55.8%		
60.6%		
60.4%		
63.9%		
56.2%		
53%		
57.7%		



POLITICAL PARTICIPATION

At least

2.542

women elected as

ward members.

among whom

1,271 Dalit women, out of 5.084 ward members 4

1 woman mayor elected



MIGRATION 6



20.2%

of women aged 15-49 migrated in the past 10 years 83% within Nepal

16.3% to India

0.2% to Middle East

0.6% to others

BANK ACCOUNT 7



28.7%


of women aged 15-49 use a bank account

EDUCATION⁸



53.3% of women aged 15-49 have no education

- 4.3% of women aged 15-49 completed primary education
- **6.4%** of women aged 15-49 completed secondary education
- 5.8% of women aged 15-49 have more than secondary education



ACCESS TO TECHNOLOGY 9



62.2% of women aged 15-49 own a phone



10.7% of women aged 15-49 have ever used internet



Nepal has set a national target of

98%

of women aged 15-24 years using internet by 2030^{10}

ACCESS TO MEDIA 11

46.8%

of women aged 15-49 access no media in a week



47.1%

of women aged 15-49 watch television once a week



2.8%

of women aged 15-49 read a newspaper once a week



18.6%

of women aged 15-49 listen to the radio once a week

OWNERSHIP OF HOUSE AND LAND 12



93%

of women aged 15-49 do not own a house

87.7%

of women aged 15-49

6.1% of women 15-49 own a house alone 0.3% of women 15-49 own a house jointly

11.9% of women 15-49 own land alone 0.2% of women 15-49 own land jointly

DECISION MAKING IN PRIVATE SPHERE 13

52.8%

of women aged 15-49 decide on their own health care alone or iointly

44.9%

of women aged 15-49 decide on major household purchases alone or jointly

70.5%

of women aged 15-49 decide on the use of inherited asset alone or jointly

57.3%

of women aged 15-49 decide on the education of their children alone or jointly

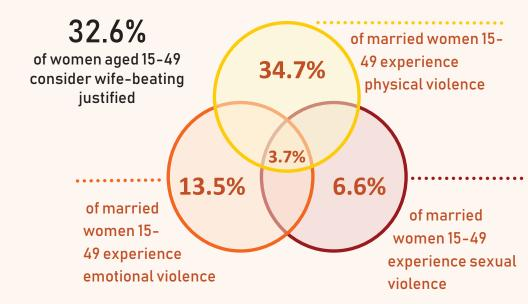
SPOUSAL SEPARATION 14



38.7%

of married women have their husband living away

SPOUSAL VIOLENCE 15



VIOLENCE AGAINST WOMEN 16



34.2%

of women aged 15- of women aged 15-49 have experienced physical violence



6.1%

49 have experienced sexual violence



76.4%

of women aged 15-49 who have ever experienced violence have never sought help nor told anyone





Nepal has set a national target of

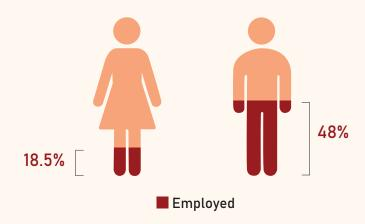
6.5%

of women aged 15-49 experiencing physical/sexual violence by

2030¹⁷



EMPLOYMENT TO POPULATION RATIO 18

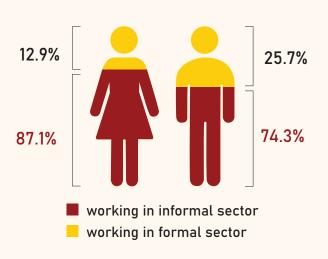


WOMEN EMPLOYMENT BY OCCUPATION 19

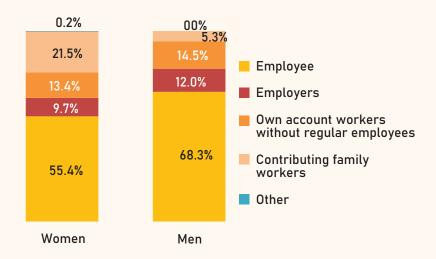


Managers	0
Professionals	24,000
Technicians and associate	12,000
Clerical support	3,000
Service and sales	74,000
Skilles agriculture, forestry and fishery	101,000
Crafts and related trades	36,000
Plant and machine operators	2,000
Elementary occupations	153,000
Others	0
Total	404,000

EMPLOYMENT BY SECTOR 20




STATUS IN EMPLOYMENT 21





MONTHLY EARNINGS 22



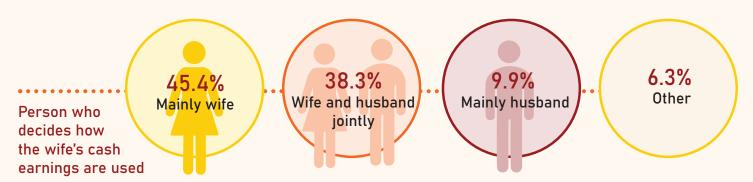
MARRIED WOMEN AGED 15-49 CASH EARNINGS COMPARED WITH HUSBAND'S CASH EARNINGS ²³

81.4% Less than husband 7.6% About the same



6.4% More than husband 4.6% Husband has no earnings 0.0% Don't know

DECISION ON USE OF 15-49 MARRIED WOMEN'S CASH EARNINGS 24



Source: Central Bureau of Statistics, 2012, Nepal Population and Housing Census 2011, : map at page 39, 'page 113-114, 'page 215-216, 'page 228-229.

Ministry of Health and Population, 2017, Nepal Demographic Health Survey 2016, 6 pages 30 - 31, 7 page 322, 8 page 52, 9 page 322 & 60, 9 page 56, 12 page 315, 13 page 325, 16 pages 327&355, 16 pages 348, 349, 351 & 362, 22 page 312-Table 15.2.1, 24 page 312 Table-15.2.1.

National Planning Commission, 2017, Sustainable Development Goals: Status and Road Map 2016-2030, ⁵page 54, ¹⁰page 55 and ¹⁷page 53.

Report on the Nepal Force Survey 2017/2018 : 16 page 13-Table 3.3, 19 page 90-Table 3.2, 20 page 98-Table 3.9, 21 page 94-Table 3.5, 22 page 117-Table 3.32.





