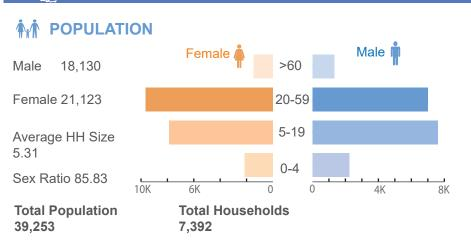
as of August 2020



VULNERABLE GROUPS

Lactating Population

7.19%

Estimated based on population age 00-23 months by total population.



Differently abled

Pregnant Population

2.59% ¹

Estimated based on expected pregnant population by total population.



3.38%

424

Neonate Population



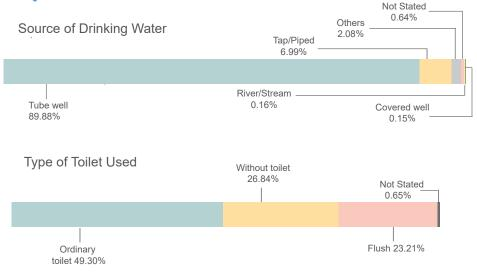
2.19% Estimated based on total live births by total population.




3.72%

445

WATER AND SANITATION



SHELTER



Type of House Foundation

Type of Outer Wall

Type of Roof

Literacy Rate %

Sources

 $Population/WASH/Differently\ able/Elderly/Shelter/Literacy\ rate:$

Province Summary Population Census 2011

Education(Primary/Secondary schools)

EMIS, 2018/19

Education(Teachers/Students)

EMIS, 2017/18

Vulnerable (Neonate, Pregnant & Lactating):

Calculated from Annual Report, DoHS (2018/19)

EDUCATION

Total Primary Schools

16

Total Secondary Schools

23

Total Teachers

581

Total Students

6,045



81.57



61.62