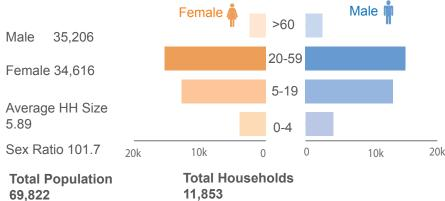


#### BARAHATHAWA MUNICIPALITY

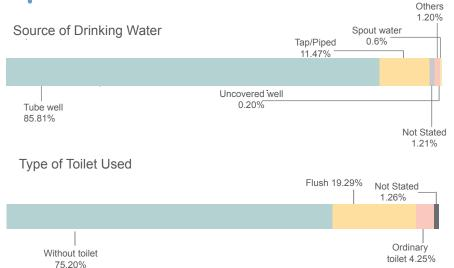
#### **EMERGENCY RESPONSE PREPAREDNESS**

as of July 2020

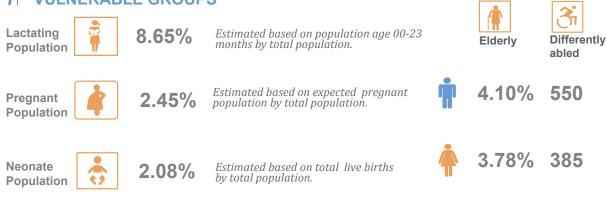
# **POPULATION**



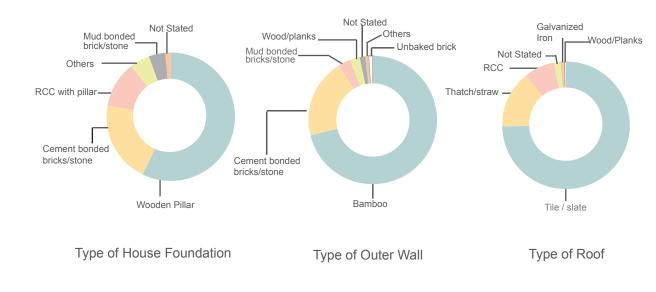
## T WATER AND SANITATION



### **NULNERABLE GROUPS**



## 😭 SHELTER



#### Sources

**Population/WASH/Differently able/Elderly/Shelter/Literacy rate:** Province Summary Population Census 2011

*Education( Primary/Secondary schools) EMIS*, 2018/19

*Education( Teachers/Students) EMIS, 2017/18* 

Vulnerable (Neonate, Pregnant & Lactating) : Calculated from Annual Report, DoHS (2018/19)

**EDUCATION** Literacy Rate %  $\square$ **Total Total Primary Total Secondary Total** 58.74 **Teachers Schools Schools Students** 13 3,328 32 256 37.39

Icons : https://thenounproject.com/