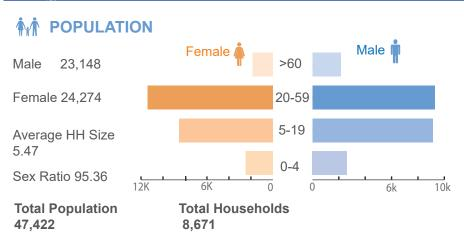
as of August 2020



# VULNERABLE GROUPS

Lactating Population

8.91%

Estimated based on population age 00-23 months by total population.



Differently abled

Pregnant Population

2.50%

Estimated based on expected pregnant population by total population.



4.53%

% 293

Neonate Population



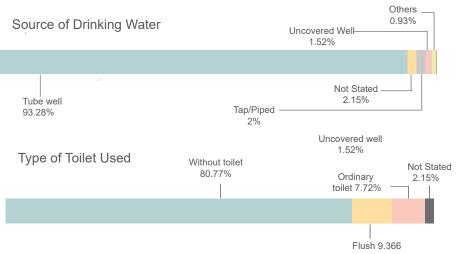
**2.12%** Estimated based on total live births by total population.



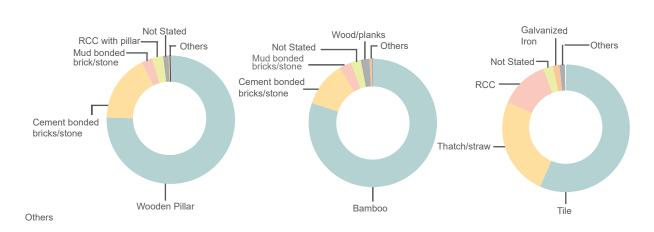
3.88% 210



# WATER AND SANITATION



### **SHELTER**



Type of House Foundation

Type of Outer Wall

Type of Roof

# Sources

Population/WASH/Differently able/Elderly/Shelter/Literacy rate: Province Summary Population Census 2011

Education( Primary/Secondary schools)

EMIS, 2018/19

Education( Teachers/Students)

EMIS, 2017/18

Vulnerable (Neonate, Pregnant & Lactating) :

Calculated from Annual Report, DoHS (2018/19)

# **EDUCATION**

Total Primary Schools

35

Total Secondary Schools

9

Total Teachers

Total Students

213 7,455

Literacy Rate %

54.14



33.07